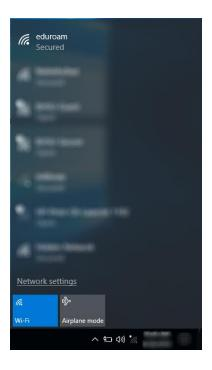
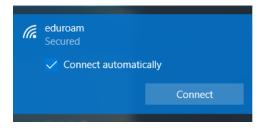
Connecting to EDUROAM Network for Windows 10



Click the "eduroam" wireless network.



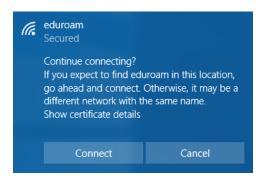
Check the "Connect automatically" box, and then click "Connect".



Provide your credentials in the form of your email address. For example, jane.smith@bhsu.edu. The password should match your normal email password.



Click "Connect" to continue connecting to Eduroam.



Congratulations, you have successfully connected to Eduroam.

