# **National Center for Education Statistics**

# **IPEDS** Data Center

# **Black Hills State University**

Inst

1. **m**o *lf y* 

or

 UnitID
 219046

 OPEID
 00345900

 Address
 1200 University St, Spearfish, SD, 57799-9500

 Web Address
 www.bhsu.edu

	Institutional Characteristics 2006-07						
titu	ution: E	Black Hills State University (219046)					
		Part A - Educational Offerings					
	/hich d e]	of the following types of instruction/programs are offered by your institution? [Check one or					
		ition does not offer occupational, academic or continuing professional programs, you are not expected to complete this IPEDS survey.					
I		Occupational, may lead to a certificate, degree, or other formal award					
		Academic, leading to a certificate, degree, or diploma					
		Continuing professional (postbaccalaureate only)					
		Recreational or avocational (leisure) programs					
		Adult basic or remedial instruction or high school equivalency					
		Secondary (high school)					

Institution: Black Hills State University (219046)

## **Part A - Mission Statement**

2. Please enter your institution's mission statement or a web address (URL) where your mission statement can be found. Mission statements provided manually must be limited to 2,000 characters or less. If your mission statement is lengthy but available electronically, please provide the web address in the space provided. The mission statement will be available to the public on the College Opportunities Online Locator (IPEDS COOL) website.

Mission Statement URL:

Mission Statement

http://

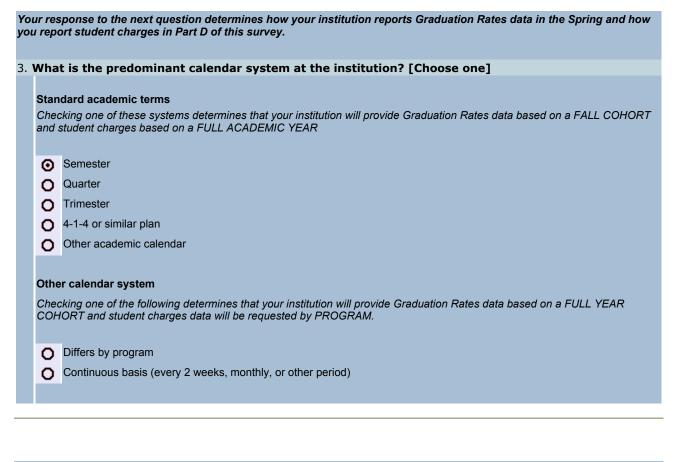
Institution: Black Hills State University (219046)

Part B - Organization - Control and Level

1. What is your institutional control or affiliation?

		• •	Publi	c - Specify				
		1	Prima	ary control	Secondary control (if applicable)			
		;	State		Select One			
	O Private for-profit			te for-profit				
		o	Priva	te not-for-profit	independent (no religious affiliation)			
		0	Priva	te not-for-profit	religious affiliation - Specify			
			Sele	ect One				
2.	Wha	nt award	leve	els are offere	ed by your institution? [Check all that apply]			
	Awa	rd Level						
	BELO	OW THE B	ACC	ALAUREATE:				
		1		Postsecondary	award, certificate, or diploma of <b>less than one academic year</b> 0 contact or clock hours, or			
				•less than 30	semester or trimester credit hours, or			
		2			quarter credit hours award, certificate, or diploma of <b>at least one but less than two academic years</b>			
				•at least 900	but less than 1800 contact or clock hours, or out less than 60 semester or trimester credit hours, or			
					but less than 90 quarter credit hours			
		3		Associate's deg	gree			
		4		•1800 or mo	award, certificate, or diploma of <b>at least two but less than four academic years</b> re contact or clock hours, or semester or trimester credit hours, or			
				•90 or more	quarter credit hours			
	BAC	CALAURE	ATE	AND ABOVE:				
		5		Bachelor's deg	ree or equivalent			
		6		Postbaccalaure	eate certificate			
		7		Master's degre	e			
		8		Post-master's of	pertificate			
		9		Doctor's degree	9			
		10		First-professior	nal degree			
		11 First-professional certificate (Post-degree)						
		12		Other; please s	specify in the Caveats box			
CA	VEAT	TS						

Part B - Organization - Calendar System



# Part B - Organization - Student Enrollment

# 4. Does your institution enroll any of the following types of students? Include all levels that your institution offers, even if there are no students currently enrolled at that level.

The answers to these questions determine which screens will be generated for reporting academic year tuition charges, and for reporting Fall Enrollment during the Winter and Spring collections. Additionally, checking **Yes** for full-time, first-time, degree/certificate-seeking undergraduate students determines that your institution must report pricing information for these students (on the IC survey) and Student Financial Aid information in the Spring collection. The reported full- and part-time 2005 Fall Enrollment counts are provided for your reference.

		Full	-tim	e	FT PY Enroll - ment		Part	tim:	e	PT PY Enroll - ment
Undergraduate (academic or occupational programs)	0	No	0	Yes	2,556	0	No	0	Yes	1,178
First-time, degree/certificate-seeking undergraduate	0	No	0	Yes	586	0	No	0	Yes	72
Graduate	0	No	Θ	Yes	4	0	No	Θ	Yes	181
First-professional	Θ	No	0	Yes		0	No	0	Yes	

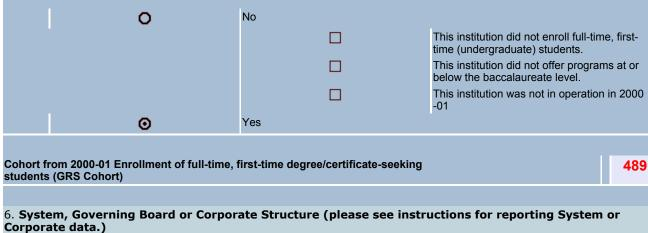
**Estimated 2006 Fall Enrollment** 

Please provide an early estimate of your institution's fall enrollment for all levels offered at your institution as indicated above for fulland part-time students. Estimates should be based on the definitions used in the IPEDS Enrollment component submitted in the Winter or Spring collection. These data will NOT appear in IPEDS COOL (College Opportunities Online Locator), but will be made available in the IPEDS Peer Analysis System.

	Full-time	Part-time	Total
programs)	2,519	624	3,143
Of undergraduates, those who are first- time, degree/certificate-seeking students	622	38	660
Graduate	7	103	110
First-Professional	0	0	0

5. For academic year 2000-01, did your institution have any full-time first-time degree/certificateseeking students enrolled in programs at the baccalaureate level or below?

If you answer **Yes** to this question, you will be required to provide Graduation Rates data for 2000-01 in the Spring collection. If you answer **No** to this question, please indicate the reason you are not required to report Graduation Rates for the cohort year requested. If you reported any full-time, first-time degree/certificate-seeking undergraduates on the 2000-01 Enrollment survey, the data will be preloaded below.



00. po.		
	0	This institution is NOT a part of a system or corporate entity.
	0	This institution is a part of a system or corporate entity.
		Specify name of the system or coporate entity.
		South Dakota Board of

Institution: Black Hills State University (219046)

Part C - Admission Requirements and Services - Open Admission

1. Does your institution have an open admission policy for all or most entering first-time degree/certificate-seeking undergraduate-level students?

If you answer **No** to this question you will be expected to answer additional questions (C2, C3, and C4) on your admissions procedures.

		Yes					
	Θ	No					
CAV	CAVEATS						

Part C - Admission Requirements and Services - Admission Considerations

2. Please select the option that best describes how your institution uses any of the following data in its undergraduate selection process.

Admission Considerations	Required	Recommended	Neither Required nor Recommended	Don't Know
Secondary school GPA	•	0	0	0
Secondary school rank	⊙	0	0	0
Secondary school record	⊙	0	0	0
Completion of college-preparatory program	0	•	0	0
Recommendations	0	0	•	0
Formal demonstration of competencies (e.g., portfolios, certificates of mastery, assessment instruments)	0	0	o	0
Admission test scores				
(SAT / ACT)	⊙	0	0	0
Other Test (Wonderlic, WISC-III, etc.)	0	0	0	Θ
TOEFL (Test of English as a Foreign Language)	0	0	O	0

#### Institution: Black Hills State University (219046)

Part C - Admission Requirements and Services - Selection Process

3. Please provide the number of first-time, degree/certificate-seeking undergraduate students who applied, were admitted, and enrolled (full or part time) at your institution for the most recent Fall period available. Include early decision, early action, and students who began studies during the summer prior to that fall. See instructions for further information.

Select reporting period:	0	Fall 2005	0	Fall 2006		
	Men		Women		Total	
Number of applicants	570		910		1,480	
Number of admissions	536		854		1,390	

full time	232 18	352 48		584 66		
undergraduate s students submit writing test scor NOT convert tes	are required for adr students please prov tting SAT/ACT score res only if used for a st scores; scores mus ich data are availabl	vide the following s and the 25th and admission, even if st be reported sep	information: the l 75th percentile scores are collee arately. Provide	e number and e scores for cted from st e data for the	d percentage of each test. Provi udents. Please e most recent g	f ide SAT DO roup of
Select reporting period	• Fall 2005	0	Fall 2006	0	Test scores NOT	required
Number submitting §	SAT scores			0		
Percent submitting S	SAT scores			0		
Number submitting A	ACT scores			582		
Percent submitting A	ACT scores			89		
				2		
	25th Percentile			75th Perc	entile	
SAT Critical Reading	g					
SAT Math						
SAT Writing						
ACT Composite	18			23		
ACT English	16			23		
ACT Math	17			23		
CAVEATS						

Part C - Admission Requirements and Services - Special Learning Opportunities

5. Does your institution accept any of the following? [Check all that apply]

Dual credit (college credit earned while in high school)

Credit for life experiences

Advanced placement (AP) credits

	None of the above							
6. <b>V</b>	Vhat t	types	of special learning opportunities are offered by your institution? [Check all that apply]					
		Distar	ce learning opportunities (e-learning)					
		ROTC						
			Army 🗋 Navy 🗋 Air Force					
		Study	abroad					
		Week	end/evening college					
		Teach	er certification (below the postsecondary level)					
		Students can complete their preparation in certain areas of specialization						
		Students must complete their preparation at another institution for certain areas of specialization						
	This institution is approved by the state for the initial certification or licensure of teachers							
		None	of the above					

Part C - Admission Requirements and Services - Student Services

7. If your institution grants a bachelor's degree or higher but does not offer a full 4-year program of study at the undergraduate level, how many years of completed college-level work are required for entrance?

Number of years

Select One

8. Which of the following selected students services are offered by your institution? [Check all that apply]

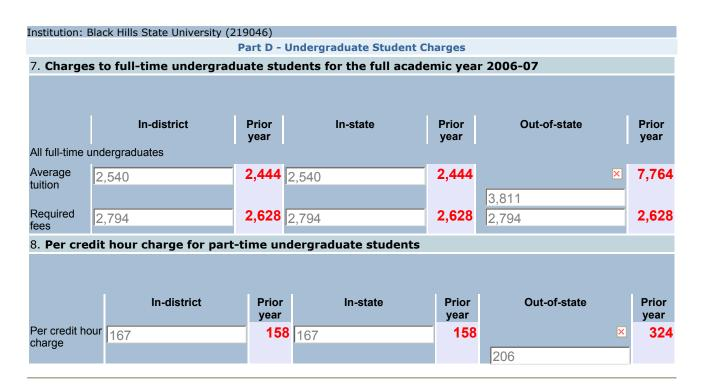
- Remedial services
- Academic/career counseling services
- Employment services for current students
- Placement services for program completers
- On-campus day care for children of students
- None of the above

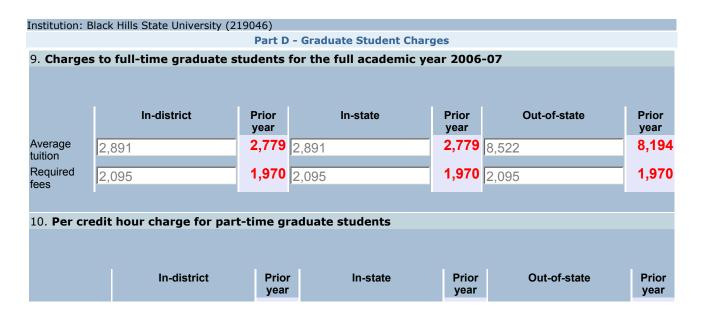
9. Does your institution have its own library or are you financially supporting a shared library with another postsecondary education institution?

- Have our own library
- O Do not have our own library but contribute financial support to a shared library
- Neither of the above

Ins	Institution: Black Hills State University (219046)						
		Part D - Student Charges - Applica	ation Fees				
1.	Is a	n application fee for admission required by your institution	on?				
	0	No					
	¥.						
	•	Yes - Indicate amount of application fee	Amount	Prior year			
		Undergraduate		20			
			20	20			
		Graduate	35	35			
			35				
		First-professional					

Institution: Black Hills State University (219046)						
Part D - Student Charges Questions						
3. Are all full-time, first-time degree/certificat institutionally-controlled housing?	3. Are all full-time, first-time degree/certificate-seeking students required to live on campus or in institutionally-controlled housing?					
If you answer <b>Yes</b> to this question, you will not be asked to	report off-campus room and board in the price of attendance (D13).					
0	No					
0	Yes					
4. Does your institution charge different tuition	n for in-district, in-state, or out-of-state students?					
If you answer <b>Yes</b> to this question, you will be expected to r	report tuition amounts for in-district, in-state, and out-of-state students.					
0	No					
Θ	Yes					
or a combined room and board charge (D12 and D1 O O	3). No Yes Specify housing capacity for academic year 2006-07.					
	779					
6. <b>Do you offer board or meal plans to your students?</b> If you answer <b>Yes</b> to this question, you will be expected to report a board charge or combined room and board charge (D12 and D13).						
0 0	No Yes - Number of meals per week in the maximum meal plan offered					





Per credit hour	208	197	208	197	442	423
charge	200		1200		1772	

Institution	Black Hills State University (219046)						
	Part D - Student Charges - Room and Board						
12. What are the typical room and board charges for a student for the full academic year 2006-07?							
If your institution offers room or board at no charge to students, enter zero.							
Room and	board charges	Amount	Prior year				
Room cha	ge (Double occupancy)	2,202	2,077				
Board cha	ge (Maximum plan)	2,465	2,233				
	room and board charge ily if you CANNOT separate room and board charges.)						

## Part D - Student Charges - Price of Attendance

# 13. Price of attendance for full-time, first-time undergraduate students:

Please enter the amounts requested below. These data will be made available to the public on the IPEDS COOL (College Opportunities Online Locator) Web site. Data for prior years may be corrected. If your institution participates in any Title IV programs (Pell, Stafford, etc.), you must complete all information for the current year. Leave items that do not apply blank and the system will fill in as "not applicable" or indicate that more information is needed. Estimates of expenses for books and supplies, room and board, and other expenses are those **from the Cost of Attendance report** used by your financial aid office for determining financial need.

Charges for full academic year	2004-05	2005-06	2006-07
Published tuition and required fees:			
In-district	4,819	5,070	5,334
In-state	4,819	5,070	5,334
Out-of-state	9,985	10,390	×
			6,605
Books and supplies	800	800	800
On campus:		· · ·	
Room and board	4,090	4,310	4,667
Other expenses	2,700	2,800	2,800
Off campus (not with family):			
Room and board	7,000	7,000	7,500
Other expenses			

		2,700	2,800	2,800		
(	Off campus (with family):					
	Other expenses	2,700	2,800	2,800		
C	Caveat (will be posted on the IPEDS College Opportunities Online Locator website)					
ĺ						

Institution: Black Hills State University (219046)						
				,, ,	nal Information - Athletic Association	
1. Is this institutio	n a n	nem	ber	of a nation	al athletic association?	
0	No					
•	Yes	Yes - Check all that apply				
		National Collegiate Athletic Association (NCAA)				
	$\checkmark$	National Association of Intercollegiate Athletics (NAIA)				
		National Junior College Athletic Association (NJCAA)				
	United States Collegiate Athletic Association (USCAA)					
	National Christian College Athletic Association (NCCAA)					
	☐ Other					
2. If this institution the droplist.	ı is a	a me	emb	er of the NC	CAA or NAIA, specify the conference FOR EACH SPORT using	
i i i i i i i i i i i i i i i i i i i						
Sport	NCAA or NAIA member Conference			Conference		
Football	0	No	$\odot$	Yes-Specify	Dakota Athletic Conference	
Basketball	0	No	$\odot$	Yes-Specify	Dakota Athletic Conference	
Baseball	0	No	0	Yes-Specify	Select One	
Cross country and/or track	0	No	0	Yes-Specify	Dakota Athletic Conference	
3. Did your institution offer athletically-related aid to ANY students in academic year 2005-06?						
If you answer <b>Yes</b> to this question, you will be provided with screens to report the total number of students that received athletically- related student aid during the 2005-06 academic year (Section V of the Graduation Rates survey).						
<b>O</b> No.						
• Yes.						